

Pro chain tool

1647/2ABI-US



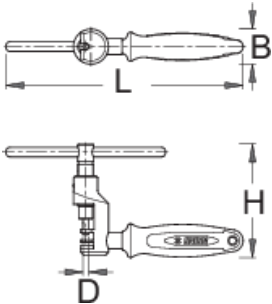
Profielen





Product attributen

- materiaal: premium flex plus carbonstaal

- ergonomic heavy duty double component handle
- also supports Campagnolo 11 speed chain
- How to use the tool:
- The Screw type chain tool is intended for both professionals and enthusiast users. The simple tightening of the spindle fits the chain pin with perfect precision and with its ergonomic design it is easy to use.



	D	B	L	H	
624900	3,4	22	150	72	175

* Afbeeldingen van producten zijn symbolisch. Alle afmetingen zijn in mm en gewicht in gram. Alle vermelde afmetingen kunnen variëren in tolerantie.

Onderdelen



Replacement chain pins for 1647/2ABI and 1647/2BBI



Steel ball for Pro chain tool 1647/2ABI



Pin nut for 1647/2BI