





# 可调扳手250/1、250/1A的备用零件

250.1/1



## 配置文件



			
611978	100	4"	16
611979	150	6"	30
602070	200	8"	55
602071	250	10"	95
602072	300	12"	123
602073	380	16"	224
602069	450	18"	320



615149



600



24"



511

\* Images of products are symbolic. All dimensions are in mm, and weight in grams. All listed dimensions may vary in tolerance.

## Safety tips



- Discard any wrench with a spread or damaged fixed jaw or a bent handle