

Jeu de tournevis TBI

600CS5TBI






Profils



Description produit

Le jeu comprend :

- 1 tournevis plat TBI (réf 605TBI) dim 0.8x4.0x100
- 2 tournevis plats TBI avec écrou (réf 600TBI) dim 1.0x5.5x100, 1.2x6.5x125
- 2 tournevis PHILLIPS TBI avec écrou (réf 616TBI) dim PH 1x80, PH 2x100

Nom du produit	SKU	Article	Dimensions	Quantité
Jeu de tournevis TBI	614007	600CS5TBI	-	5
Tournevis TBI mécanicien pour vis à fente		605TBI	0.8 x 4.0x100	1
Tournevis TBI avec écrou pour vis à fente		600TBI	1.0 x 5.5x100, 1.2 x 6.5x125	2
Tournevis TBI avec écrou pour vis à empreinte PHILLIPS		616TBI	PH 1x80, PH 2x100	2

* Les images des produits ne sont pas contractuelles. Toutes les dimensions sont en mm, les poids en grammes.

Safety tips



- Use a screw holding screwdriver to get screws started in awkward, hard-to-reach areas.
- Use a stubby screwdriver in close quarters where a conventional screwdriver cannot be used.
- A rounded tip should be redressed with a file; make sure edges are straight.
- Screwdrivers used in the shop are best stored in a rack. This way, the proper selection of the right screwdriver can be quickly made.
- Keep the screwdriver handle clean; a greasy handle is apt to cause accidents.
- A screwdriver should never be used as pry bar. If it is overstressed in this manner, the blade might break and send a particle of steel into the operator's arm or even towards his eyes.



- Don't use pliers on the handle of a screwdriver to get extra turning power. A wrench should only be used on the square shank or bolster of a screwdriver that is especially designed for that purpose.
- Don't expose a screwdriver blade to excessive heat as it may reduce the hardness of the blade.
- Don't use a screwdriver with a split or broken handle.
- Don't use a regular screwdriver to check a storage battery or to determine if an electrical circuit is live.

Safety (pictures)

