

Try square

1260/7

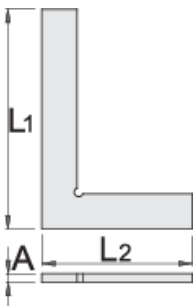


프로파일



제품 특징

- material: constructional steel
- measuring faces are finely ground
- accurate: $0,01425^\circ = 0,25\text{mm/m}$



610730

L1

125

L2



85

A

5



140

	L1	L2	A	
610731	150	100	5	205
610732	200	130	5	385
610733	250	165	5	500
610734	300	200	5	575

* Images of products are symbolic. All dimensions are in mm, and weight in grams. All listed dimensions may vary in tolerance.