

销冲头

641/6



配置文件

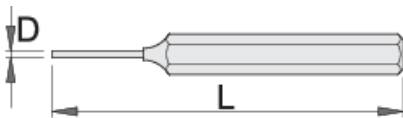





标准

DIN 6450

产品属性

- 材料：铬钒钢
- 完全淬火与回火
- 尖端感应淬火
- 表面处理：上漆
- 根据DIN 6450标准生产



	D	L		
601711	2	150	10	65
601712	3	150	10	44
601713	4	150	10	73
601714	5	150	10	73



D

L



601715	6	150	10	78
601716	7	150	12	108
601717	8	150	12	115
601719	10	150	12	126

* Images of products are symbolic. All dimensions are in mm, and weight in grams. All listed dimensions may vary in tolerance.