

# Clutch and gear wheel holding tools

3050/2BI



## Profiles

---



## Product features

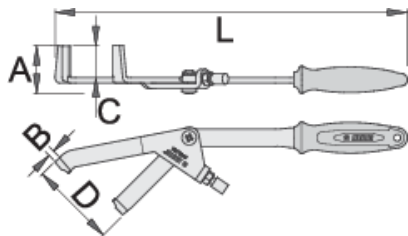
- material: premium plus carbon steel
- surface finish: trivalent chrome plated to standard ISO 1456:2009
- ergonomic heavy duty double component handle



## Advantages:

- Its wedge-shaped gripping shanks provide grip between teeth while preventing them from being damaged.
- The tool also includes a screw, which enables the tool to be fixed in a certain position and, consequently, a firm grip.

## Usage:

- The tool is designed for holding the clutch, gears and the cam shaft when tightening gears in the range up to 130mm during assembly and disassembly.
- all types of motorbikes



	$D\downarrow$	$D\uparrow$	C	B	A	L	
620261	40	130	35	6	53	390	637

\* Images of products are symbolic. All dimensions are in mm, and weight in grams. All listed dimensions may vary in tolerance.